## Forecasted Finances at a Glance - General Fund

## General Fund Current Year Revenues by Source



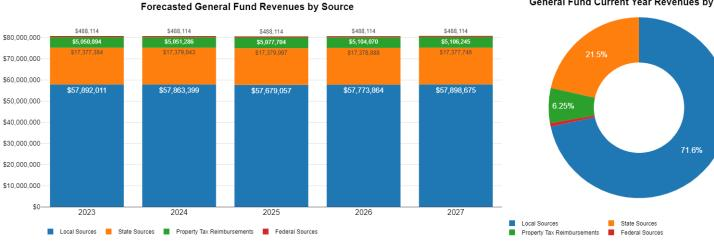
November FY23 Forecast as filed

**\$41,329,030** Cash Balance as of 6/30/22

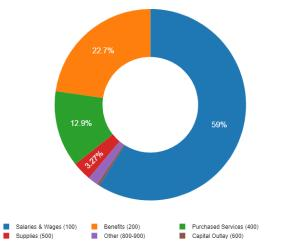
**\$80,808,403** 2023 Forecasted Revenues

**\$74,778,704** 2023 Forecasted Expenses

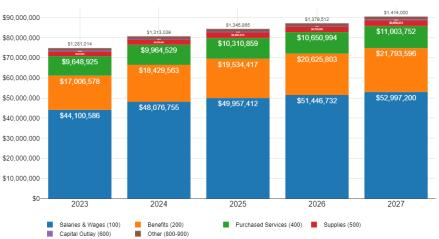
**\$47,358,729** Cash Balance as of 6/30/23



General Fund Current Year Expenses by Object



Forecasted General Fund Expenses by Object



**Forecasted General Fund Balances** 

